

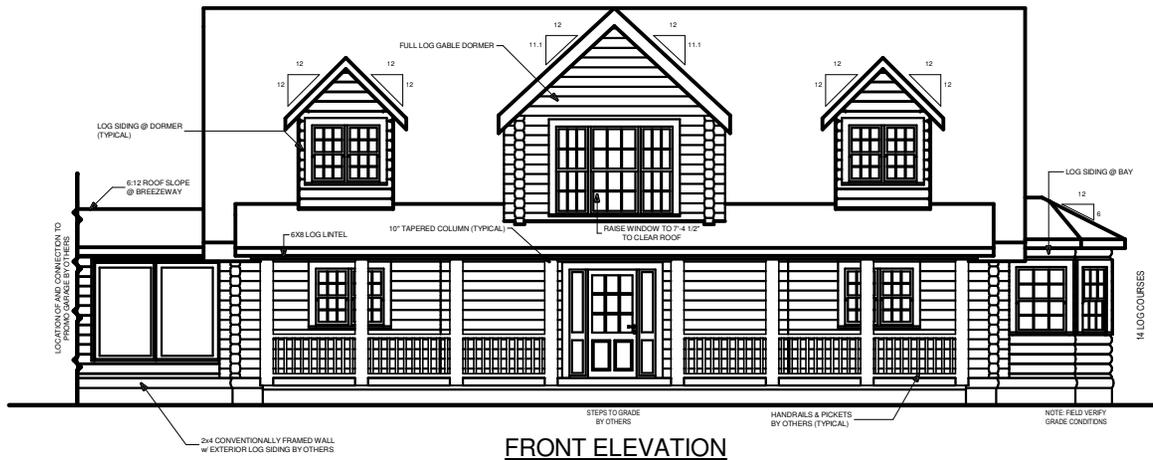


# **SOUTHLAND** **LOG HOMES**

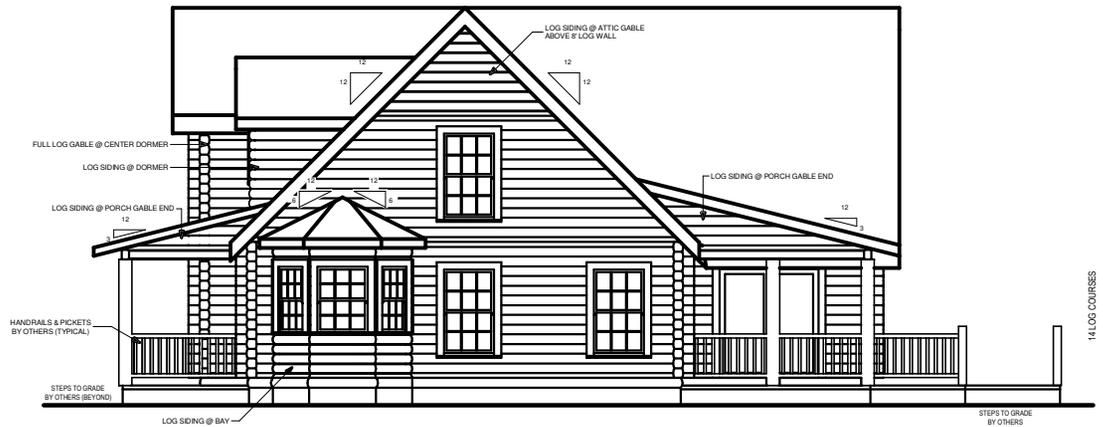
America's Favorite Log Home™

---

**CARTERET**



FRONT ELEVATION



RIGHT ELEVATION

SQUARE FOOTAGE	
HEATED AREAS:	
FIRST FLOOR.....	1692 Sq. Ft.
SECOND FLOOR.....	805 Sq. Ft.
TOTAL HEATED.....	2497 Sq. Ft.
UNHEATED AREAS:	
PORCH(ES).....	631 Sq. Ft.
STORAGE.....	298 Sq. Ft.
BREEZEWAY.....	84 Sq. Ft.
TOTAL UNHEATED.....	1013 Sq. Ft.
TOTAL UNDER ROOF.....	3510 Sq. Ft.

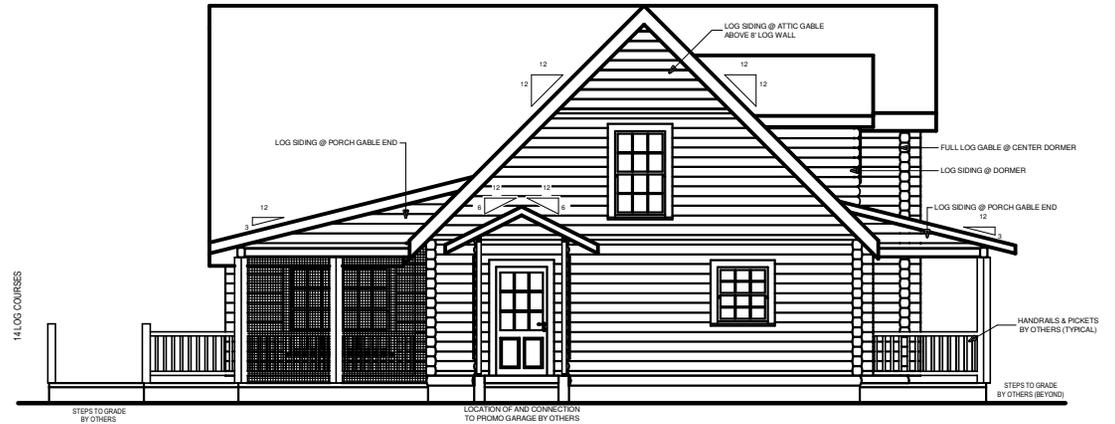


**Next Steps**

1. Note any changes you would like to make to plan.
2. Contact Us to answer any questions:
  - a. Visit any Southland Model Log Home location
  - b. Call us at 800-641-4754
  - c. Email your plan to us at:  
webplans@southlandloghomes.com



REAR ELEVATION



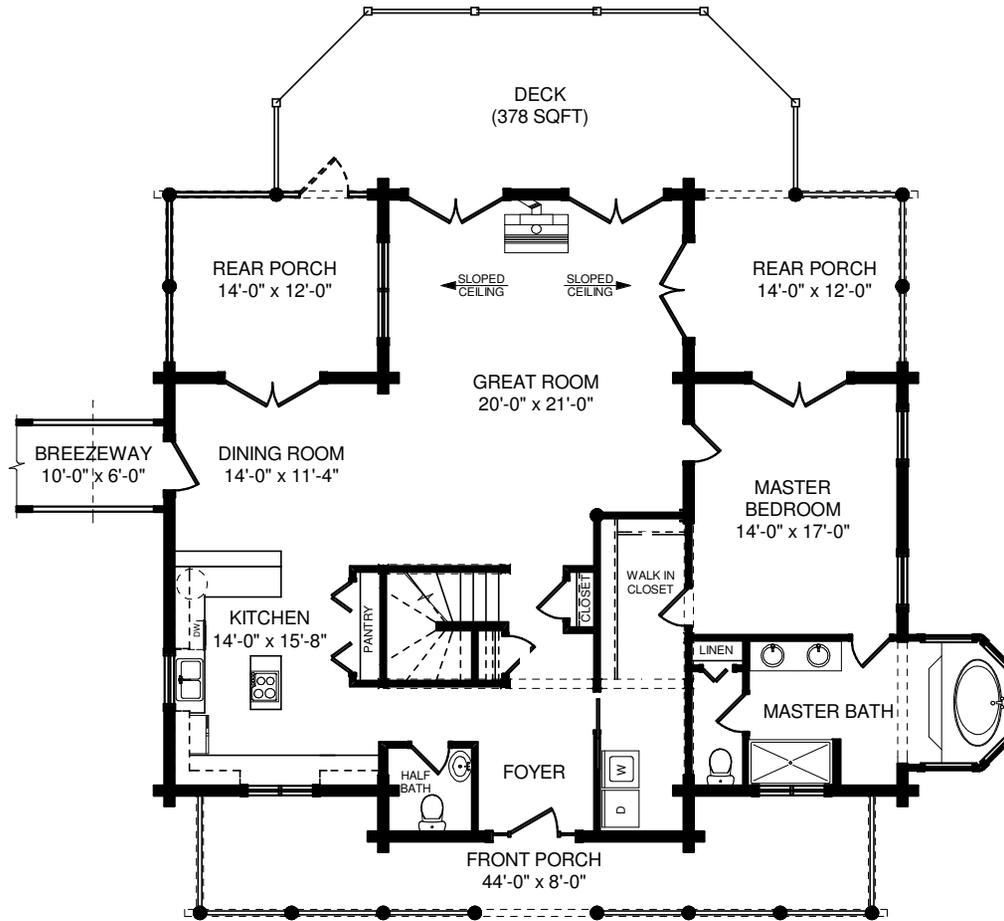
LEFT ELEVATION

SQUARE FOOTAGE	
HEATED AREAS:	
FIRST FLOOR.....	1692 Sq. Ft.
SECOND FLOOR.....	805 Sq. Ft.
TOTAL HEATED.....	2497 Sq. Ft.
UNHEATED AREAS:	
PORCH(ES).....	631 Sq. Ft.
STORAGE.....	298 Sq. Ft.
BREEZEWAY.....	84 Sq. Ft.
TOTAL UNHEATED.....	1013 Sq. Ft.
TOTAL UNDER ROOF.....	3510 Sq. Ft.



**Next Steps**

1. Note any changes you would like to make to plan.
2. Contact Us to answer any questions:
  - a. Visit any Southland Model Log Home location
  - b. Call us at 800-641-4754
  - c. Email your plan to us at:  
webplans@southlandloghomes.com



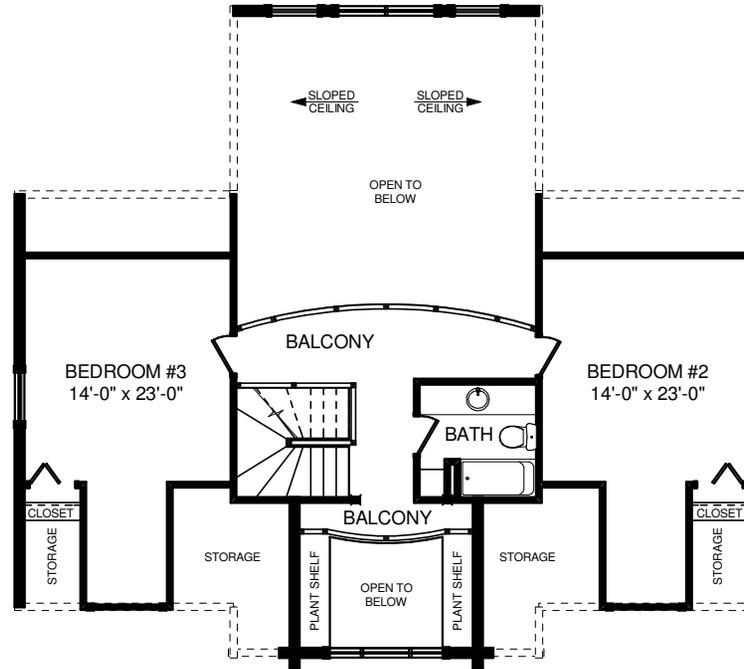
FIRST FLOOR PLAN

SQUARE FOOTAGE	
HEATED AREAS:	
FIRST FLOOR.....	1692 Sq. Ft.
SECOND FLOOR.....	805 Sq. Ft.
TOTAL HEATED.....	2497 Sq. Ft.
UNHEATED AREAS:	
PORCH(ES).....	631 Sq. Ft.
STORAGE.....	298 Sq. Ft.
BREEZEWAY.....	84 Sq. Ft.
TOTAL UNHEATED.....	1013 Sq. Ft.
TOTAL UNDER ROOF.....	3510 Sq. Ft.



**Next Steps**

1. Note any changes you would like to make to plan.
2. Contact Us to answer any questions:
  - a. Visit any Southland Model Log Home location
  - b. Call us at 800-641-4754
  - c. Email your plan to us at:  
webplans@southlandloghomes.com



SECOND FLOOR PLAN

SQUARE FOOTAGE	
HEATED AREAS:	
FIRST FLOOR.....	1692 Sq. Ft.
SECOND FLOOR.....	805 Sq. Ft.
TOTAL HEATED.....	2497 Sq. Ft.
UNHEATED AREAS:	
PORCH(ES).....	631 Sq. Ft.
STORAGE.....	298 Sq. Ft.
BREEZEWAY.....	84 Sq. Ft.
TOTAL UNHEATED.....	1013 Sq. Ft.
TOTAL UNDER ROOF.....	3510 Sq. Ft.



**Next Steps**

1. Note any changes you would like to make to plan.
2. Contact Us to answer any questions:
  - a. Visit any Southland Model Log Home location
  - b. Call us at 800-641-4754
  - c. Email your plan to us at:  
webplans@southlandloghomes.com