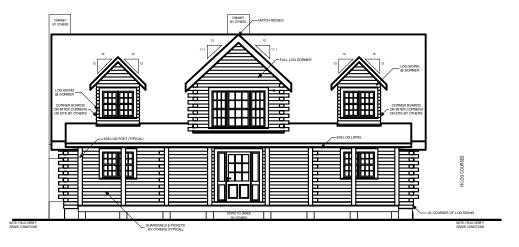


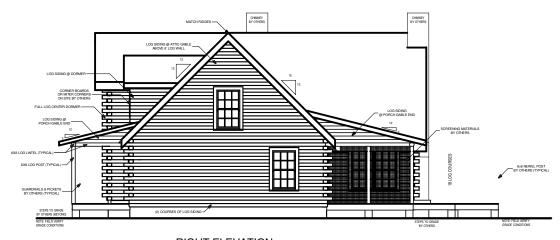
SOUTHLAND LOG HOMES

America's Favorite Log Home™

CRESTVIEW



FRONT ELEVATION



RIGHT ELEVATION

SQUARE FOOTAGE		
HEATED AREAS:		
FIRST FLOOR	1653	Sq. Ft.
SECOND FLOOR	942	Sq. Ft.
TOTAL HEATED	2595	Sq. Ft.
UNHEATED AREAS:		
PORCH(ES)	629	Sq. Ft.
STORAGE	234	Sq. Ft.
TOTAL UNHEATED	863	Sq. Ft.
TOTAL UNDER ROOF	3458	Sq. Ft.



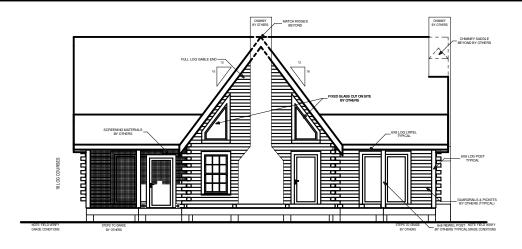
CRESTVIEW

Next Steps

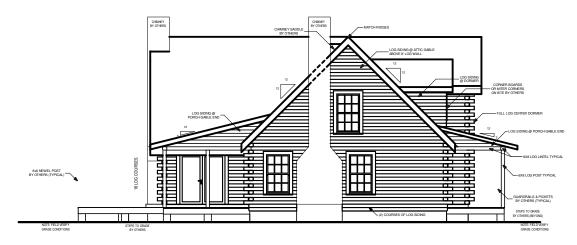
- 1. Note any changes you would like to make to plan.
- 2. Contact Us to answer any questions:
 - a. Visit any Southland Model Log Home location
 - b. Call us at 800-641-4754
 - c. Email your plan to us at: we bplans@southland log homes.com



© SOUTHLAND LOG HOMES LLC



REAR ELEVATION



LEFT ELEVATION

SQUARE FOOTAGE		
HEATED AREAS:		
FIRST FLOOR	1653	Sq. Ft.
SECOND FLOOR	942	Sq. Ft.
TOTAL HEATED	2595	Sq. Ft.
UNHEATED AREAS:		
PORCH(ES)	629	Sq. Ft.
STORAGE	234	Sq. Ft.
TOTAL UNHEATED	863	Sq. Ft.
TOTAL UNDER ROOF	3458	Sq. Ft.



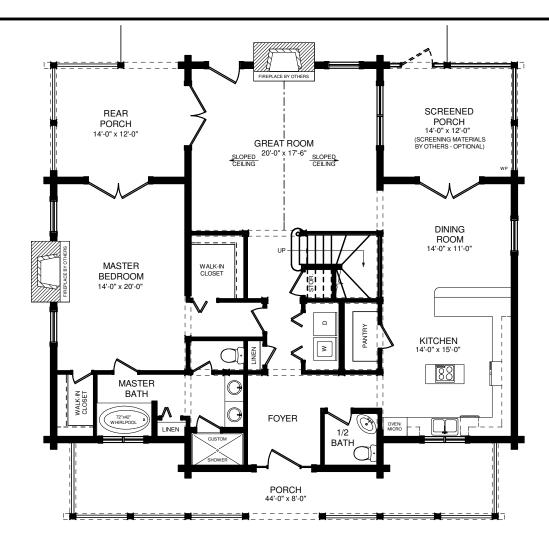
CRESTVIEW

Next Steps

- 1. Note any changes you would like to make to plan.
- 2. Contact Us to answer any questions:
 - a. Visit any Southland Model Log Home location
 - b. Call us at 800-641-4754
 - c. Email your plan to us at: we bplans@southland log homes.com



© SOUTHLAND LOG HOMES LLC



FIRST FLOOR PLAN

SQUARE FOOTAGE		
HEATED AREAS:		
FIRST FLOOR	1653	Sq. Ft.
SECOND FLOOR	942	Sq. Ft.
TOTAL HEATED	2595	Sq. Ft.
UNHEATED AREAS:		
PORCH(ES)	629	Sq. Ft.
STORAGE	234	Sq. Ft.
TOTAL UNHEATED	863	Sq. Ft.
TOTAL UNDER ROOF	3458	Sq. Ft.

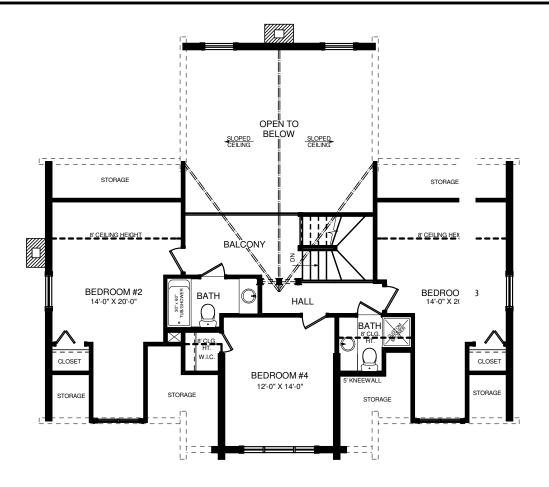


CRESTVIEW

Next Steps

- 1. Note any changes you would like to make to plan.
- 2. Contact Us to answer any questions:
 - a. Visit any Southland Model Log Home location
 - b. Call us at 800-641-4754
 - c. Email your plan to us at: webplans@southlandloghomes.com





SECOND FLOOR PLAN

SQUARE FOOTAGE		
HEATED AREAS:		
FIRST FLOOR	1653	Sq. Ft.
SECOND FLOOR	942	Sq. Ft.
TOTAL HEATED	2595	Sq. Ft.
UNHEATED AREAS:		
PORCH(ES)	629	Sq. Ft.
STORAGE	234	Sq. Ft.
TOTAL UNHEATED	863	Sq. Ft.
TOTAL UNDER ROOF	3458	Sq. Ft.



CRESTVIEW

Next Steps

- 1. Note any changes you would like to make to plan.
- 2. Contact Us to answer any questions:
 - a. Visit any Southland Model Log Home location
 - b. Call us at 800-641-4754
 - c. Email your plan to us at: webplans@southlandloghomes.com

