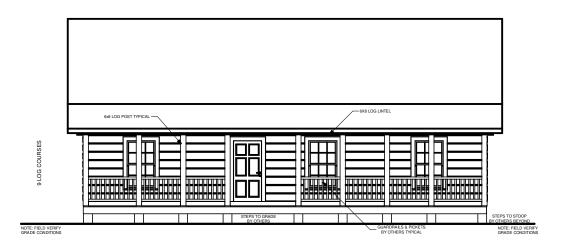
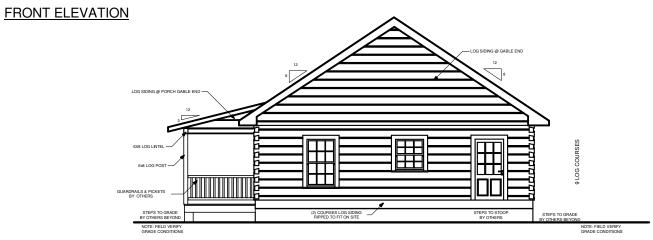


# SOUTHLAND LOG HOMES

America's Favorite Log Home™

**LAKESHORE** 





### **RIGHT ELEVATION**

SQUARE FOOTAGE		
HEATED AREAS: FIRST FLOOR	1432	Sq. Ft.
TOTAL HEATED	1432	Sq. Ft.
UNHEATED AREAS: PORCH(ES)	361	Sq. Ft.
TOTAL UNHEATED	361	Sq. Ft.
TOTAL UNDER ROOF	1793	Sq. Ft.

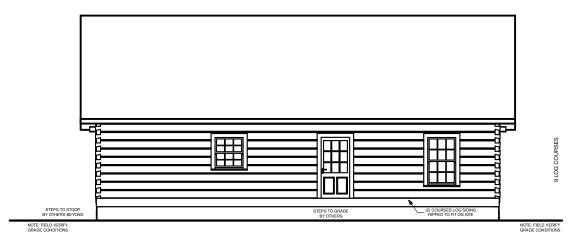


**LAKESHORE** 

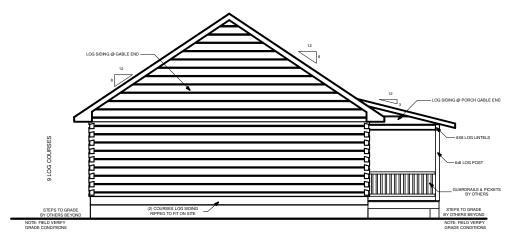
#### **Next Steps**

- 1. Note any changes you would like to make to plan.
- 2. Contact Us to answer any questions:
  - a. Visit any Southland Model Log Home location
  - b. Call us at 800-641-4754
  - c. Email your plan to us at: we bplans@southland log homes.com





### **REAR ELEVATION**



### **LEFT ELEVATION**

SQUARE FOOTAGE		
HEATED AREAS: FIRST FLOOR TOTAL HEATED		Sq. Ft.
UNHEATED AREAS: PORCH(ES)	361	Sq. Ft.
TOTAL UNHEATED	361	Sq. Ft.
TOTAL UNDER ROOF	1793	Sq. Ft.

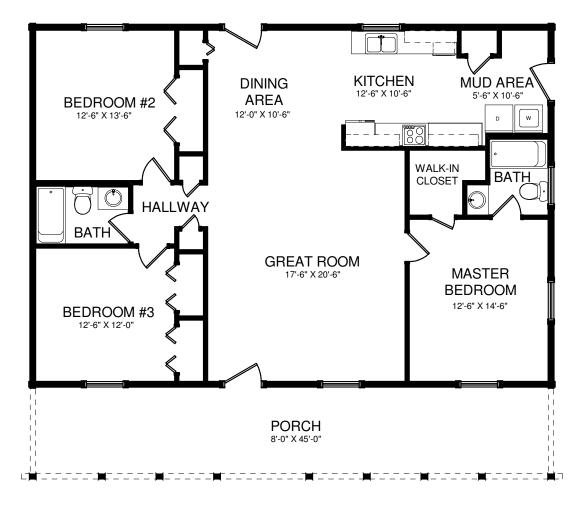


**LAKESHORE** 

#### **Next Steps**

- 1. Note any changes you would like to make to plan.
- 2. Contact Us to answer any questions:
  - a. Visit any Southland Model Log Home location
  - b. Call us at 800-641-4754
  - c. Email your plan to us at: we bplans@southland log homes.com





## FIRST FLOOR PLAN

SQUARE FOOTAGE		J. 4
HEATED AREAS: FIRST FLOOR	1432	Sq. Ft.
TOTAL HEATED	1432	Sq. Ft.
UNHEATED AREAS: PORCH(ES)	361	Sq. Ft.
TOTAL UNHEATED	361	Sq. Ft.
TOTAL UNDER ROOF	1793	Sq. Ft.



# **LAKESHORE**

#### **Next Steps**

- 1. Note any changes you would like to make to plan.
- 2. Contact Us to answer any questions:
  - a. Visit any Southland Model Log Home location
  - b. Call us at 800-641-4754
  - c. Email your plan to us at: webplans@southlandloghomes.com

