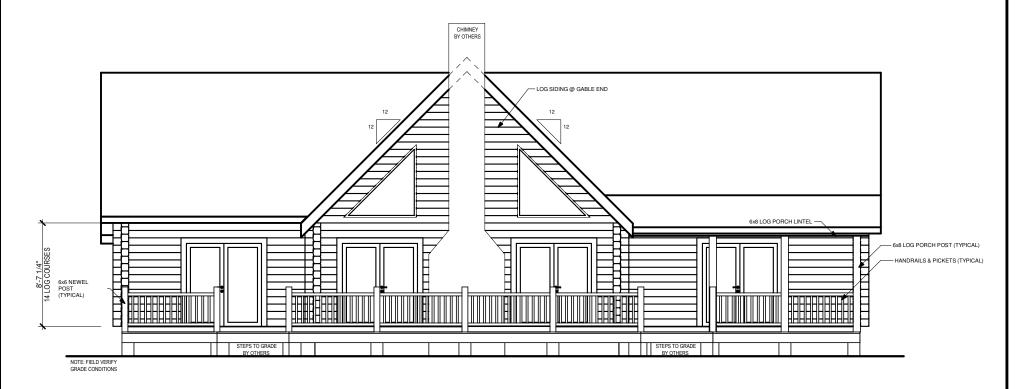


SOUTHLAND LOG HOMES

America's Favorite Log Home™

RED RIVER 2



FRONT ELEVATION

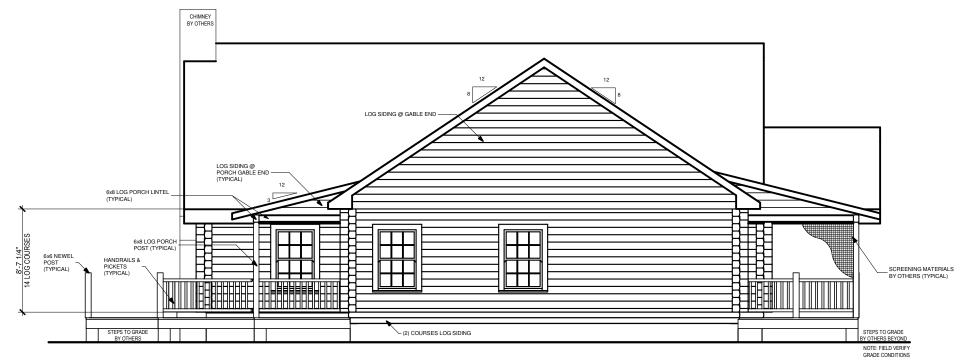
SQUARE FOOTAGE (ANSI Z765-2003)			
HEATED AREAS: FIRST FLOOR	2369	Sq. Ft.	
TOTAL HEATED	2369	Sq. Ft.	
UNHEATED AREAS: PORCH(ES) TOTAL UNHEATED		Sq. Ft.	
TOTAL UNDER ROOF	2529	Sq. Ft.	



RED RIVER 2

- 1. Note any changes you would like to make to plan.
- 2. Contact Us to answer any questions:
 - a. Visit any Southland Model Log Home location
 - b. Call us at 800-641-4754
 - c. Email your plan to us at: webplans@southlandloghomes.com



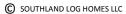


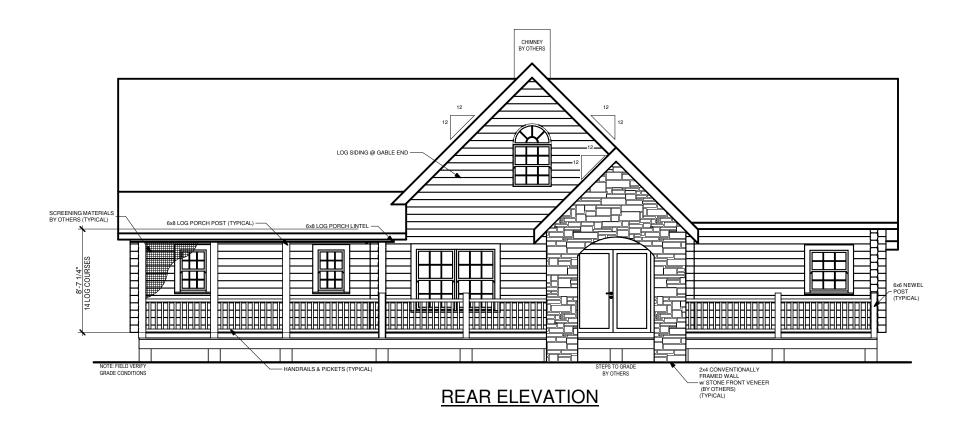
RIGHT ELEVATION



RED RIVER 2

- 1. Note any changes you would like to make to plan.
- 2. Contact Us to answer any questions:
 - a. Visit any Southland Model Log Home location
 - b. Call us at 800-641-4754
 - c. Email your plan to us at: webplans@southlandloghomes.com

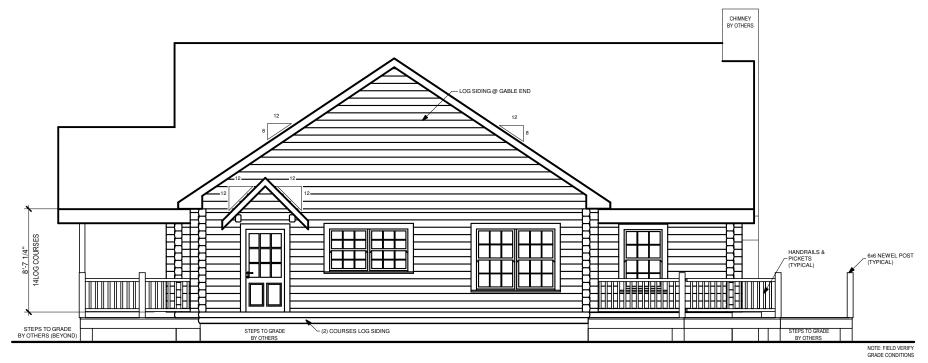






RED RIVER 2

- 1. Note any changes you would like to make to plan.
- 2. Contact Us to answer any questions:
 - a. Visit any Southland Model Log Home location
 - b. Call us at 800-641-4754
 - c. Email your plan to us at: webplans@southlandloghomes.com



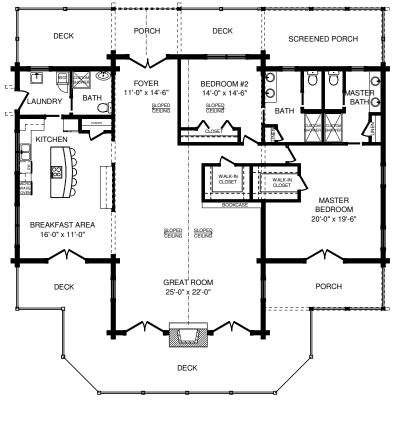
LEFT ELEVATION



RED RIVER 2

- 1. Note any changes you would like to make to plan.
- 2. Contact Us to answer any questions:
 - a. Visit any Southland Model Log Home location
 - b. Call us at 800-641-4754
 - c. Email your plan to us at: webplans@southlandloghomes.com





FIRST FLOOR PLAN

SQUARE FOOTAGE (ANSI Z765-2003)		
HEATED AREAS:		
FIRST FLOOR	2369	Sq. Ft.
TOTAL HEATED	2369	Sq. Ft.
UNHEATED AREAS:		
PORCH(ES)	160	Sq. Ft.
TOTAL UNHEATED	160	Sq. Ft.
TOTAL UNDER ROOF	2529	Sq. Ft.

FIRST FLOOR PLAN



RED RIVER 2

- 1. Note any changes you would like to make to plan.
- 2. Contact Us to answer any questions:
 - a. Visit any Southland Model Log Home location
 - b. Call us at 800-641-4754
 - c. Email your plan to us at: webplans@southlandloghomes.com

