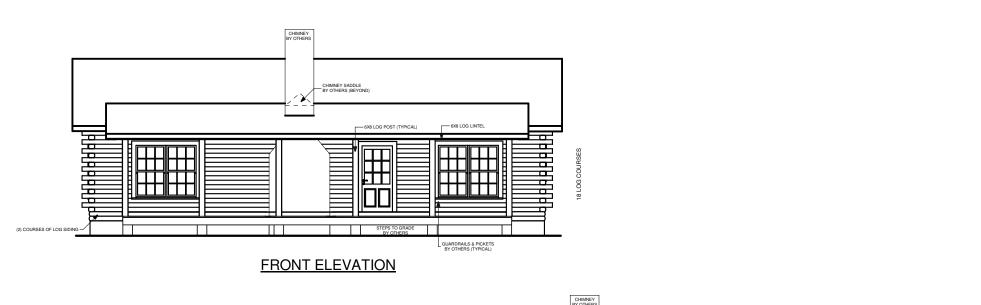


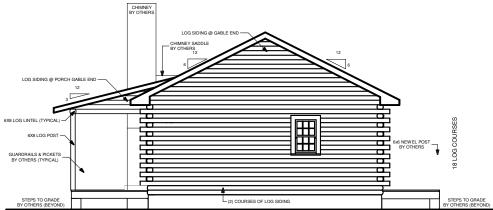
SOUTHLAND LOG HOMES

America's Favorite Log Home™

VICKSBURG

C SOUTHLAND LOG HOMES LLC





RIGHT ELEVATION

SQUARE FOOTAGE		
HEATED AREAS: FIRST FLOOR	1174	Sq. Ft.
TOTAL HEATED	1174	Sq. Ft.
UNHEATED AREAS: PORCH(ES)	325	Sq. Ft.
TOTAL UNHEATED	325	Sq. Ft.
TOTAL UNDER ROOF	1499	Sq. Ft.



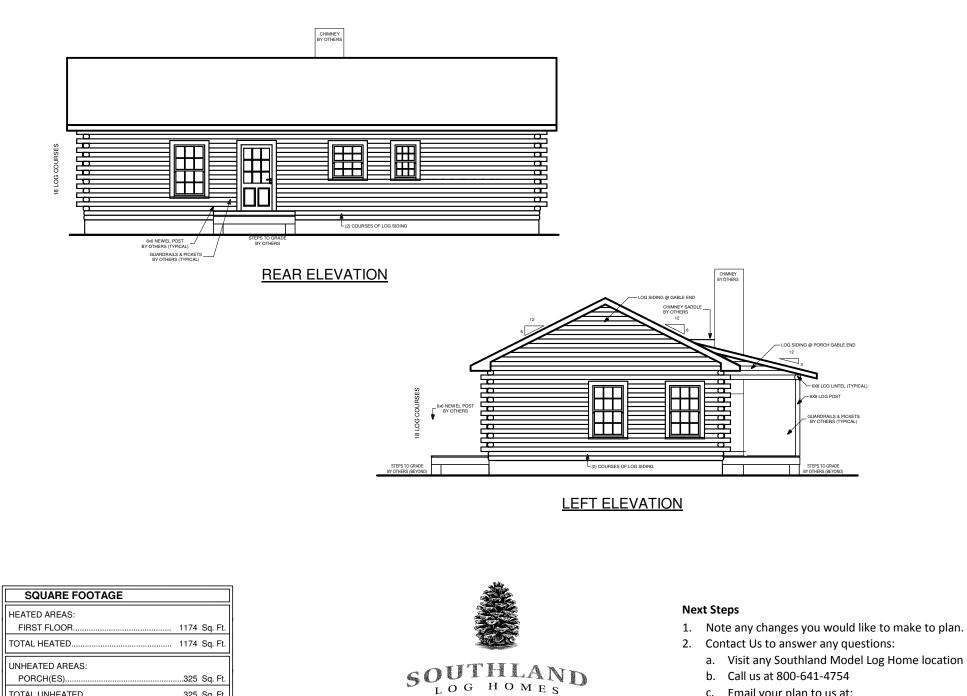




Next Steps

- 1. Note any changes you would like to make to plan.
- 2. Contact Us to answer any questions:
 - a. Visit any Southland Model Log Home location
 - b. Call us at 800-641-4754
 - c. Email your plan to us at: webplans@southlandloghomes.com

© SOUTHLAND LOG HOMES LLC



VICKSBURG

TOTAL UNHEATED.

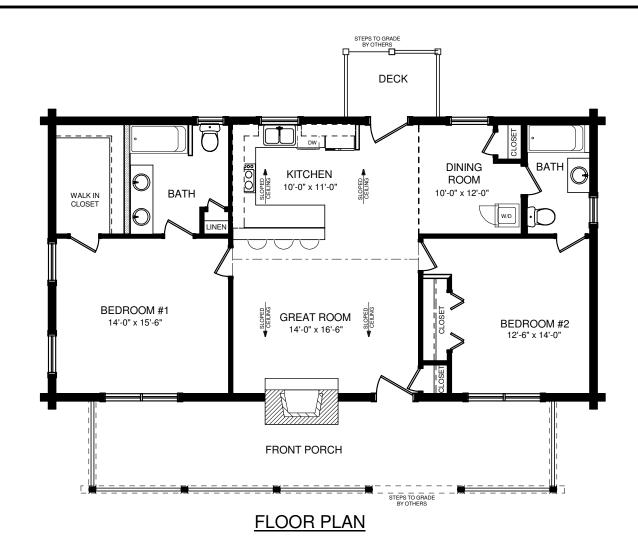
TOTAL UNDER ROOF ...

325 Sq. Ft.

1499 Sq. Ft.

- c. Email your plan to us at: webplans@southlandloghomes.com

© SOUTHLAND LOG HOMES LLC



SQUARE FOOTAGE		
HEATED AREAS: FIRST FLOOR	1174	Sq. Ft.
TOTAL HEATED	1174	Sq. Ft.
UNHEATED AREAS: PORCH(ES)	325	Sq. Ft.
TOTAL UNHEATED	325	Sq. Ft.
TOTAL UNDER ROOF	1499	Sq. Ft.







Next Steps

- 1. Note any changes you would like to make to plan.
- 2. Contact Us to answer any questions:
 - a. Visit any Southland Model Log Home location
 - b. Call us at 800-641-4754
 - c. Email your plan to us at: webplans@southlandloghomes.com

© SOUTHLAND LOG HOMES LLC